
With Guitar and Suggested Chordal Accompaniment: A Comprehensive Guide for Beginners

Playing the guitar is a great way to express yourself creatively, have fun, and learn a new skill. If you're a beginner, learning to play with chordal accompaniment can help you take your playing to the next level.



Hymns Made Easy for Viola: with Guitar and Suggested Chordal Accompaniment by Kelli Sandman-Hurley

★ ★ ★ ★ 5 out of 5
Language : English
File size : 4917 KB
Print length : 29 pages
Lending : Enabled
Screen Reader: Supported



In this comprehensive guide, we'll teach you everything you need to know about playing guitar with chordal accompaniment, from basic chords to advanced techniques. We'll also provide you with suggested chordal accompaniments for some of your favorite songs.

Getting Started

The first step to learning to play guitar with chordal accompaniment is to learn some basic chords. Here are a few of the most common chords for beginners:

- C major
- G major
- D major
- A minor
- E minor

Once you've learned these basic chords, you can start practicing playing them with a simple strumming pattern. A common strumming pattern for beginners is down-up-down-up.

As you get more comfortable with playing basic chords and strumming, you can start to learn more advanced techniques, such as fingerpicking and using a capo.

Suggested Chordal Accompaniments

Here are some suggested chordal accompaniments for some of your favorite songs:

- "You Are My Sunshine" C, G, Am, F
- "Wagon Wheel" G, C, D
- "Hallelujah" C, G, Am, F, C/G
- "Imagine" C, G, Am, F, C/G
- "Let It Be" C, G, Am, F, C/G

These are just a few examples to get you started. There are many other songs that you can learn to play with chordal accompaniment. The best


way to find songs that you like is to listen to the radio or search online for guitar tabs.

Tips for Beginners

Here are a few tips for beginners who are learning to play guitar with chordal accompaniment:

- Start with simple songs and chords.
- Practice regularly.
- Be patient and don't give up.
- Find a friend or teacher to help you.
- Have fun!


Learning to play guitar with chordal accompaniment is a rewarding experience. With a little practice, you'll be able to play your favorite songs and impress your friends and family.



Hymns Made Easy for Viola: with Guitar and Suggested Chordal Accompaniment by Kelli Sandman-Hurley

★ ★ ★ ★ ★ 5 out of 5
Language : English
File size : 4917 KB
Print length : 29 pages
Lending : Enabled
Screen Reader: Supported





Icky Island: An Unforgettable Adventure for Kids!

Introducing Icky Island: A Delightful One Act Play for Kids of All Ages In the realm of children's theater, the one act play format reigns supreme, captivating young...



Kentucky Sunrise: An Unforgettable Journey into the Heart of Kentucky

By Fern Michaels A Literary Journey into the Soul of Kentucky Kentucky Sunrise is a...