# Rhode Island Red Chicken Owner Manual: Raising Rhode Island Red Chickens As Pets

Rhode Island Red chickens are a popular breed for backyard chicken keepers due to their friendly personalities, reliable egg production, and hardiness. This Rhode Island Red Chicken Owner Manual will provide comprehensive information on how to care for these beloved birds, from housing and feeding to health and behavior.

# **Appearance and Characteristics**

#### **Breed Standard**

Head: Round and wide

Comb: Single, upright, and bright red

Eyes: Orange-red

Beak: Stout and slightly curved


Earrings: Red and oval

#### **Temperament**

Rhode Island Reds are known for their friendly and docile disposition. They are curious and inquisitive birds that enjoy human interaction.

#### **Housing and Coop**

Rhode Island Reds require a secure and comfortable coop to protect them from predators and the elements. The coop should provide adequate space, ventilation, and protection from the sun and rain.



# Rhode Island Red Chicken Owner's Manual. Rhode Island Red Chickens as Pets. by Rupert Robertson

★★★★★ 4.2 out of 5
Language : English
File size : 857 KB
Text-to-Speech : Enabled
Screen Reader : Supported
Enhanced typesetting : Enabled
Print length : 79 pages

Lending



: Enabled

#### **Coop Size**

As a general rule, the coop should provide 2-3 square feet of space per bird. For a flock of 6 hens, a coop measuring 8' x 4' would be adequate.

#### **Coop Design**

- Ventilation: Ensure proper ventilation to prevent ammonia buildup and respiratory issues. Install windows, vents, or fans.
- Nesting Boxes: Provide one nesting box for every 3-4 hens. The boxes should be 12" x 12" x 12" and filled with clean straw or wood shavings.
- Roosting Bars: Install sturdy roosting bars at least 18" above the ground. The bars should be spaced 12-18" apart.
- Security: Protect the coop from predators with a secure door and hardware cloth over windows and vents.

# **Feeding and Nutrition**

A balanced diet is crucial for the health and productivity of Rhode Island Red chickens. They require a combination of high-quality feed, fresh water, and grit.

#### Feed

Commercial chicken feed specifically formulated for laying hens provides a complete and balanced diet. Feed your chickens according to the manufacturer's instructions.

#### Water

Provide clean, fresh water at all times. The waterer should be placed in a convenient location and kept clean to prevent contamination.

#### Grit

Grit is essential for chickens to help them grind down their food in their gizzards. Provide a separate container of insoluble grit, such as crushed oyster shells or granite.

#### **Health and Care**

Proper health and veterinary care are necessary to keep Rhode Island Red chickens healthy and productive. Regular checkups, vaccinations, and parasite control are essential.

#### **Vaccinations**

Vaccinations protect chickens from common diseases such as Marek's disease, Newcastle disease, and fowl pox. Consult with a veterinarian to determine the appropriate vaccination schedule for your flock.

#### **Parasite Control**

Internal and external parasites can compromise the health of chickens. Regularly check for mites, lice, and worms. Treat infestations with appropriate medications or remedies.

#### **Common Health Issues**

- Respiratory Infections: Symptoms include coughing, sneezing, and nasal discharge.
- **Egg Bound:** When a hen is unable to lay an egg, causing distress and potential egg damage.
- Marek's Disease: A highly contagious virus that can cause tumors and paralysis.
- Fowl Pox: A viral infection that causes lesions on the skin and mucous membranes.

## **Egg Production and Care**

Rhode Island Reds are reliable egg producers, laying 200-250 brown eggs per year.

## **Egg Collection**

Collect eggs daily to maintain egg quality and prevent breakage. Store eggs in a cool, dry place at a temperature between 45-60°F.

#### **Egg Candling**

Candling eggs can help you identify cracked or damaged eggs. Hold an egg in front of a bright light to check for any imperfections or air pockets.

### **Behavior and Handling**

Rhode Island Red chickens are social animals that enjoy interacting with each other and their human caregivers. Understanding their natural behaviors and handling them gently will ensure a harmonious relationship.

#### **Social Hierarchy**

Chickens establish a pecking order within their flock. The dominant bird, usually the rooster, will have priority in feeding, mating, and roosting.


### **Bullying**

Occasionally, bullying can occur in a flock. Identify the bully and separate it from the rest of the birds if necessary.

# Handling

Handle chickens carefully and gently. Avoid holding them upside down or squeezing their bodies. Support their chest and legs for a secure hold.

Rhode Island Red chickens make excellent pets and backyard egg producers. By providing them with proper housing, nutrition, health care, and handling, you can enjoy their friendly companionship and reap the benefits of fresh, homegrown eggs. Whether you are a seasoned chicken keeper or a novice enthusiast, this Rhode Island Red Chicken Owner Manual will equip you with the knowledge and tools needed to raise happy and healthy chickens.



# Rhode Island Red Chicken Owner's Manual. Rhode Island Red Chickens as Pets. by Rupert Robertson

★★★★ 4.2 out of 5

Language : English


File size : 857 KB

Text-to-Speech : Enabled

Screen Reader : Supported

Enhanced typesetting: Enabled
Print length: 79 pages
Lending: Enabled





# Icky Island: An Unforgettable Adventure for Kids!

Introducing Icky Island: A Delightful One Act Play for Kids of All Ages In the realm of children's theater, the one act play format reigns supreme, captivating young...



# Kentucky Sunrise: An Unforgettable Journey into the Heart of Kentucky

By Fern Michaels A Literary Journey into the Soul of Kentucky Kentucky Sunrise is a...