
## Pass Your DMV Arizona Written Test with this Comprehensive Guide

Passing the Arizona Department of Motor Vehicles (DMV) written test is an essential step in obtaining a driver's license in the state. This guide provides everything you need to know to ensure you pass your test on the first try. We will cover all the necessary steps, from gathering the required materials to studying the test content. By following the tips and strategies outlined in this guide, you will gain the knowledge and confidence to ace the written exam and take one step closer to hitting the road.

#### **Step 1: Gather Necessary Materials**

Before you can begin studying for the written test, you must gather the necessary materials:



### 2024: FULL DMV ARIZONA GUIDE: PASS YOUR DMV ARIZONA WRITTEN TEST WITH THIS UNIQUE GUIDE

by Sally Brown		
★★★★★ 4.4	οι	ut of 5
Language	:	English
File size	:	1373 KB
Text-to-Speech	:	Enabled
Screen Reader	:	Supported
Enhanced typesetting	g:	Enabled
Print length	:	65 pages

Lending



: Enabled

- Arizona Driver License Manual: This official manual is available for free on the DMV website or at your local DMV office. It contains all the information you need to know for the test.
- Pen or pencil: You will need a pen or pencil to complete the test.
- Payment: The cost of the written test is \$10. You can pay with cash, check, or money order.

#### Step 2: Study the Test Content

The Arizona DMV written test consists of 30 multiple-choice questions. The questions cover a range of topics, including:

- Traffic laws and regulations
- Road signs and signals
- Defensive driving techniques
- Vehicle maintenance and safety

To prepare for the test, it is important to thoroughly review the Arizona Driver License Manual. You should also take practice tests to familiarize yourself with the format and content of the exam. Practice tests are available on the DMV website and in many driver's education courses.

#### Step 3: Take the Written Test

Once you have studied the test content and taken practice tests, you are ready to take the written exam. The test is administered at all DMV offices in Arizona. To schedule an appointment, visit the DMV website or call your local DMV office.

On the day of your test, arrive at the DMV office early. You will need to present your identification, a valid Arizona driver's license, and payment for the test. You will also be asked to sign a document stating that you have read and understood the Arizona Driver License Manual.

The written test is timed, so it is important to manage your time wisely. You will have 25 minutes to complete the 30 questions. Read each question carefully and choose the best answer from the options provided. If you are unsure about an answer, mark it and come back to it later.

#### **Step 4: Pass the Test and Get Your License**

To pass the written test, you must answer at least 21 out of 30 questions correctly (70%). If you pass the test, you will be issued a temporary driver's permit. Your permanent driver's license will be mailed to you within 10 business days.


#### **Tips for Passing the Written Test**

Here are some tips to help you pass the Arizona DMV written test:

- Start studying early. Don't wait until the last minute to start preparing for the test.
- Review the Arizona Driver License Manual thoroughly. This is the best way to learn the information you need to know for the test.
- Take practice tests. Practice tests will help you familiarize yourself with the format and content of the exam.
- Arrive at the DMV early. This will give you time to relax and review your materials before the test.

- Read each question carefully. Make sure you understand the question before you choose an answer.
- If you are unsure about an answer, mark it and come back to it
  later. You can always change your answer if you have time.
- Don't panic. If you are feeling nervous, take a deep breath and relax.
  You can do this!

By following the steps and tips outlined in this guide, you can increase your chances of passing the Arizona DMV written test on the first try. Remember to gather the necessary materials, study the test content, and take practice tests. On the day of your test, arrive early, relax, and do your best. With preparation and confidence, you can pass the written exam and take one step closer to getting your driver's license.




### 2024: FULL DMV ARIZONA GUIDE: PASS YOUR DMV ARIZONA WRITTEN TEST WITH THIS UNIQUE GUIDE

by Sally Brown

<b>★ ★ ★ ★ ★</b> 4.4	out of 5
Language	: English
File size	: 1373 KB
Text-to-Speech	: Enabled
Screen Reader	: Supported
Enhanced typesetting	g: Enabled
Print length	: 65 pages
Lending	: Enabled





# Icky Island: An Unforgettable Adventure for Kids!

Introducing Icky Island: A Delightful One Act Play for Kids of All Ages In the realm of children's theater, the one act play format reigns supreme, captivating young...



# Kentucky Sunrise: An Unforgettable Journey into the Heart of Kentucky

By Fern Michaels A Literary Journey into the Soul of Kentucky Kentucky Sunrise is a...