
# Look, Listen, Learn and Practise: A Comprehensive Guide to Effective Language Acquisition

Language acquisition is a complex process that involves multiple skills, including listening, speaking, reading, and writing. There are various methods and approaches to learning a new language, and the Look, Listen, Learn and Practise method is considered one of the most effective.



### English for Everyone Junior Beginner's Practice Book: Look, Listen, Learn, and Practise by DK

★★★★★ 4.9 out of 5
Language : English
File size : 42196 KB
Screen Reader : Supported
Print length : 390 pages



This article provides a comprehensive overview of the Look, Listen, Learn and Practise method, explaining the benefits and implementation of each step.

#### The Four Steps of the Look, Listen, Learn and Practise Method

The Look, Listen, Learn and Practise method consists of four distinct steps, each of which plays a crucial role in the language acquisition process.

#### 1. Look

The first step involves looking at the written form of the language, including words, phrases, and sentences. This can be done through reading books, articles, or online materials. The purpose of this step is to familiarize yourself with the structure and grammar of the language.

#### **Benefits:**

- Develops a foundation in the language's grammar and syntax.
- Increases vocabulary and enhances comprehension.
- Provides a visual representation of the language, making it easier to remember.

#### 2. Listen

The second step focuses on listening to the spoken form of the language. This can be done through listening to music, podcasts, or conversations with native speakers. The goal of this step is to develop an understanding of the language's pronunciation and intonation.

#### **Benefits:**

- Improves listening comprehension and reduces the likelihood of misinterpretations.
- Develops fluency and natural pronunciation.
- Helps identify and correct common pronunciation errors.

#### 3. Learn

The third step involves learning the meaning of new words, phrases, and grammatical structures. This can be done through studying grammar books, using dictionaries or language learning apps, or taking formal language classes.

#### **Benefits:**

- Expands vocabulary and improves understanding of the language's structure.
- Provides context for the words and phrases that have been observed and heard.
- Facilitates the application of grammatical rules in speaking and writing.

#### 4. Practise

The final step involves practising the language through speaking and writing. This can be done through engaging in conversations with native speakers, joining language exchange groups, or taking part in writing exercises. The purpose of this step is to refine pronunciation, improve fluency, and develop confidence in using the language.

#### Benefits:

- Reinforces the skills developed in the previous steps.
- Provides opportunities for real-life application of the language.
- Increases confidence and reduces the fear of speaking or writing in the new language.

Implementation of the Look, Listen, Learn and Practise Method

The implementation of the Look, Listen, Learn and Practise method can be tailored to individual learning styles and schedules. Here is a suggested plan for effective implementation:

- Set dedicated time slots for each step: Allocate specific time slots for looking, listening, learning, and practising to ensure consistency and progress.
- Find resources that match your interests: Engage with materials that align with your interests and hobbies to make the learning process more enjoyable and relevant.
- Immerse yourself in the language: Surround yourself with the language by watching movies, listening to music, and interacting with native speakers.
- Review and repeat: Regularly review the material you have covered to reinforce your understanding and improve retention.
- Seek feedback: Ask native speakers or language tutors for feedback on your pronunciation, grammar, and vocabulary to identify areas for improvement.

#### **Additional Tips for Effective Language Acquisition**

In addition to following the Look, Listen, Learn and Practise method, there are other tips that can enhance your language acquisition journey:


- Set realistic goals: Break down your language learning journey into achievable milestones to avoid feeling overwhelmed.
- Be patient and consistent: Language acquisition takes time and effort, so be patient with yourself and maintain a consistent practice

routine.

- Find a language learning partner: Learning with a partner can provide motivation, support, and opportunities for practice.
- **Embrace mistakes:** Mistakes are a natural part of the learning process. Don't be afraid to make errors and learn from them.
- Have fun: Make language learning enjoyable and incorporate activities that you find interesting.

The Look, Listen, Learn and Practise method provides a structured and effective approach to language acquisition. By following the four steps and implementing additional tips, learners can develop a solid foundation in the language, improve their listening and speaking skills, and gain confidence in using the language in real-life situations.


Remember, language learning is a journey that requires patience, consistency, and a willingness to embrace the learning process. With dedication and the right approach, anyone can achieve their language learning goals and open up a world of opportunities.



### English for Everyone Junior Beginner's Practice Book: Look, Listen, Learn, and Practise by DK

★★★★★ 4.9 out of 5
Language : English
File size : 42196 KB
Screen Reader : Supported
Print length : 390 pages





## Icky Island: An Unforgettable Adventure for Kids!

Introducing Icky Island: A Delightful One Act Play for Kids of All Ages In the realm of children's theater, the one act play format reigns supreme, captivating young...



# Kentucky Sunrise: An Unforgettable Journey into the Heart of Kentucky

By Fern Michaels A Literary Journey into the Soul of Kentucky Kentucky Sunrise is a...