
# Large Counted Needlepoint Designs: Easy For Beginners

Needlepoint is a beautiful and versatile craft that can be enjoyed by people of all ages and skill levels. While it may seem like a daunting task to create a large counted needlepoint design, it's actually quite easy for beginners. With a little patience and practice, you can create beautiful works of art that will last a lifetime.



Religious Quotes I Cross Stitch Pattern Book for Adults: Large Counted Needlepoint Designs I Easy for

**Beginners** by Maggie Smith

★ ★ ★ ★ 5 out of 5

Language : English

File size : 45586 KB

Lending : Enabled

Screen Reader : Supported

Print length : 151 pages



### **Choosing a Design**

The first step in creating a large counted needlepoint design is to choose a design. There are many different resources available for finding needlepoint designs, including books, magazines, and websites. Once you've found a design that you like, you can purchase a pattern or chart. A pattern will show you the design in detail, including the colors of thread to use and the number of stitches required for each area.

When choosing a design for beginners, it's important to select a design that is not too complex. A simple design with a limited number of colors will be easier to complete and will help you to learn the basics of needlepoint.

Once you've mastered the basics, you can move on to more complex designs.

#### **Materials**

In addition to a pattern, you will need the following materials to create a large counted needlepoint design:

- Needlepoint canvas
- Needlepoint thread
- Needlepoint needle
- Scissors
- Ruler or measuring tape

Needlepoint canvas is available in a variety of sizes and counts. The count refers to the number of holes per inch. A higher count canvas will produce a finer finished product, but it will also be more difficult to work with. For beginners, it is recommended to use a canvas with a count of 14 or 16.

Needlepoint thread is available in a variety of colors and weights. The weight of the thread refers to the thickness of the thread. A heavier weight thread will produce a bolder finished product. For beginners, it is recommended to use a medium weight thread.

Needlepoint needles are also available in a variety of sizes. The size of the needle will depend on the weight of the thread you are using. A larger

needle will be needed for heavier thread. It is important to use a needle that is the correct size for the thread you are using, or you may damage the canvas.

#### **Getting Started**

Once you have all of your materials, you can begin creating your large counted needlepoint design. The first step is to prepare the canvas. To do this, you will need to cut the canvas to the desired size and then hem the edges. You can hem the edges by folding them over and stitching them down with a needle and thread.

Once the canvas is prepared, you can begin stitching the design. To do this, you will need to follow the pattern carefully. The pattern will show you the colors of thread to use and the number of stitches required for each area. It is important to be patient and to take your time when stitching. If you make a mistake, you can simply unpick the stitches and start over.


#### **Finishing**

Once you have completed stitching the design, you will need to finish it. To do this, you will need to wash and iron the canvas. You can wash the canvas by hand or in the washing machine on a gentle cycle. Once the canvas is washed, you can iron it on a low setting. Be sure to use a pressing cloth to protect the canvas from the heat of the iron.

Once the canvas is finished, you can frame it or display it in another way. You can also add beads or other embellishments to the design to give it a more personal touch.

Creating a large counted needlepoint design is a rewarding experience.

With a little patience and practice, you can create beautiful works of art that will last a lifetime. So what are you waiting for? Get started today!



### Religious Quotes I Cross Stitch Pattern Book for Adults: Large Counted Needlepoint Designs I Easy for

**Beginners** by Maggie Smith

★★★★★ 5 out of 5

Language : English


File size : 45586 KB

Lending : Enabled

Screen Reader : Supported


Print length : 151 pages





### Icky Island: An Unforgettable Adventure for Kids!

Introducing Icky Island: A Delightful One Act Play for Kids of All Ages In the realm of children's theater, the one act play format reigns supreme, captivating young...



## **Kentucky Sunrise: An Unforgettable Journey** into the Heart of Kentucky

By Fern Michaels A Literary Journey into the Soul of Kentucky Kentucky Sunrise is a...