
Complete Guide To Headshot Secrets From Working Actors That Get You Noticed By Casting Directors

A headshot is an actor's calling card, and it can make or break your chances of getting cast in a role. A great headshot will capture your personality and professionalism, and it will make casting directors want to learn more about you. But what makes a great headshot? And how can you get one that will help you stand out from the crowd?

In this article, we'll share the secrets of getting a great headshot, from choosing the right photographer to preparing for your shoot. We'll also provide tips on how to use your headshot to get noticed by casting directors.



Audition: A Complete Guide to Headshot Secrets from Working Actors, that Get You Noticed by Casting Directors (Headshot Photography, Audition, Auditioning, ... Acting Books, Acting in Film, Improv)

by Bernard Brunstein

★ ★ ★ ★ 4.5 out of 5 Language : English File size : 2484 KB Text-to-Speech : Enabled Enhanced typesetting: Enabled : Enabled Word Wise Print length : 42 pages : Enabled Lending Screen Reader : Supported



Choosing the Right Photographer

The first step to getting a great headshot is choosing the right photographer. Not all photographers are created equal, and you'll want to find someone who specializes in headshots and who understands the needs of actors.

Here are some things to look for when choosing a headshot photographer:

- Experience: How long has the photographer been shooting headshots? Do they have a portfolio of work that you can review?
- Specialization: Does the photographer specialize in headshots? Or do they shoot a variety of subjects?
- Style: What is the photographer's style? Do they shoot natural headshots, or do they prefer more stylized looks?
- Personality: Is the photographer easy to work with? Do you feel comfortable with them?

Once you've found a photographer that you like, it's important to schedule a consultation. This will give you a chance to meet the photographer in person and discuss your vision for your headshot. The photographer can also answer any questions you have and help you prepare for your shoot.

Preparing for Your Headshot Shoot

Once you've booked your headshot shoot, it's important to start preparing. Here are some things you can do to make sure that you look your best on

the day of your shoot:

- Get a good night's sleep: This will help you look refreshed and wellrested on the day of your shoot.
- **Eat a healthy breakfast:** This will give you the energy you need to get through your shoot.
- Drink plenty of water: This will help you stay hydrated and looking your best.
- Groom yourself: Make sure your hair is neat and tidy, and that you're wearing clothes that make you feel confident and comfortable.
- Bring a variety of outfits: This will give the photographer options to choose from, and it will help you create a headshot that's perfect for you.

During Your Headshot Shoot

On the day of your headshot shoot, it's important to arrive on time and prepared. Here are some things you can do to make sure that your shoot goes smoothly:

- Be yourself: The best headshots are those that capture your personality. Don't try to be someone you're not.
- Relax and have fun: The photographer wants you to look your best, so relax and enjoy the experience.
- Take breaks: If you need a break, don't be afraid to ask. The photographer will be happy to accommodate you.

Get feedback: Once you've taken a few shots, ask the photographer for feedback. They can help you make sure that you're getting the shots you want.

Using Your Headshot to Get Noticed By Casting Directors

Once you have your headshot, it's important to start using it to get noticed by casting directors. Here are some tips:

- Create a strong online presence: Create a website and social media profiles that showcase your headshot and your acting skills.
- Submit your headshot to casting websites: There are a number of casting websites that allow actors to submit their headshots and resumes for free.
- Network with casting directors: Attend industry events and meet with casting directors in person.
- Use your headshot in your marketing materials: Include your headshot on your resume, website, and social media profiles.

Getting a great headshot is an essential part of any actor's career. By following the tips in this article, you can create a headshot that will help you stand out from the crowd and get noticed by casting directors.




Audition: A Complete Guide to Headshot Secrets from Working Actors, that Get You Noticed by Casting Directors (Headshot Photography, Audition, Auditioning, ... Acting Books, Acting in Film, Improv)

by Bernard Brunstein

★ ★ ★ ★ 4.5 out of 5
Language : English


File size : 2484 KB
Text-to-Speech : Enabled
Enhanced typesetting : Enabled
Word Wise : Enabled
Print length : 42 pages
Lending : Enabled
Screen Reader : Supported





Icky Island: An Unforgettable Adventure for Kids!

Introducing Icky Island: A Delightful One Act Play for Kids of All Ages In the realm of children's theater, the one act play format reigns supreme, captivating young...



Kentucky Sunrise: An Unforgettable Journey into the Heart of Kentucky

By Fern Michaels A Literary Journey into the Soul of Kentucky Kentucky Sunrise is a...