### Choose Your Favorite Neckline, Sleeve Length, Fit, and Style Stitch Patterns for Your Next Knitting or Crochet Project

Choosing the perfect neckline, sleeve length, fit, and style stitch pattern for your next knitting or crochet project can be a daunting task, but with a little planning and research, you can create a garment that you'll love to wear for years to come.



Mix and Match Knit Sweater Designs: Choose your favorite neckline, sleeve length, fit and style, stitch patterns, & so much more \* Over 70,000 possible combinations by Neil Hanson

4.2 out of 5

Language : English

File size : 32134 KB

Text-to-Speech : Enabled

Screen Reader : Supported

Enhanced typesetting : Enabled

Print length : 208 pages



In this article, we'll explore some of the most popular neckline, sleeve length, fit, and style stitch patterns and give you tips on how to choose the best ones for your individual style and preferences.

#### **Necklines**

The neckline is one of the most important elements of any garment, as it can dramatically change the look and feel of the piece. There are many different neckline styles to choose from, so it's important to find one that suits your personal style.

Here are some of the most popular neckline styles:

- Crew neck: A crew neck is a simple and classic neckline that is suitable for a wide range of garments. It is typically round or slightly Vshaped, and it can be worn with or without a collar.
- V-neck: A V-neck is a more feminine neckline that is flattering on most body types. It is V-shaped, and it can be worn with or without a collar.
- Scoop neck: A scoop neck is a wide, rounded neckline that is often used in summer garments. It is flattering on most body types, and it can be worn with or without a collar.
- Boat neck: A boat neck is a wide, straight neckline that is often used in evening gowns and other formal garments. It is flattering on most body types, and it can be worn with or without a collar.
- Cowl neck: A cowl neck is a wide, loose neckline that is often used in winter garments. It is flattering on most body types, and it can be worn with or without a collar.

#### **Sleeve Lengths**

The sleeve length is another important element of any garment, as it can affect the overall look and feel of the piece. There are many different sleeve lengths to choose from, so it's important to find one that suits your personal style.

Here are some of the most popular sleeve lengths:

- Short sleeves: Short sleeves are perfect for summer garments. They
  are typically elbow-length or shorter, and they can be worn with or
  without a collar.
- Three-quarter sleeves: Three-quarter sleeves are a versatile sleeve length that can be worn in both summer and winter. They are typically elbow-length or longer, and they can be worn with or without a collar.
- Long sleeves: Long sleeves are perfect for winter garments. They are typically wrist-length or longer, and they can be worn with or without a collar.
- Cap sleeves: Cap sleeves are a short, puffed sleeve that is often used in summer garments. They are typically shoulder-length or shorter, and they can be worn with or without a collar.
- Sleeveless: Sleeveless garments are perfect for summer. They are armhole-length or shorter, and they can be worn with or without a collar.

#### Fit

The fit of a garment is also important, as it can affect the overall look and feel of the piece. There are many different fits to choose from, so it's important to find one that suits your personal style.

Here are some of the most popular fits:

 Loose fit: A loose fit is a garment that is not fitted to the body. It is typically comfortable and easy to wear, and it is perfect for casual garments.

 Semi-fitted fit: A semi-fitted fit is a garment that is slightly fitted to the body. It is typically more flattering than a loose fit, and it is perfect for both casual and formal garments.


Fitted fit: A fitted fit is a garment that is closely fitted to the body. It is typically more formal than a loose or semi-fitted fit, and it is perfect for evening gowns and other formal garments.

#### **Style Stitch Patterns**

The style stitch pattern is another important element of any garment, as it can dramatically change the look and feel of the piece. There are many different style stitch patterns to choose from, so it's important to find one that suits your personal style.

Here are some of the most popular style stitch patterns:

- Stockinette stitch: Stockinette stitch is a basic knit stitch that is used in a wide range of garments. It is a simple stitch that is easy to learn, and it creates a smooth, even fabric.
- Garter stitch: Garter stitch is a basic crochet stitch that is used in a
  wide range of garments. It is a simple stitch that is easy to learn, and it
  creates a dense, textured fabric.
- Rib stitch: Rib stitch is a knit stitch that creates a ribbed effect. It is a simple stitch that is easy to learn, and it creates a stretchy, comfortable fabric.
- Cable stitch: Cable stitch is a knit stitch that creates a



Mix and Match Knit Sweater Designs: Choose your favorite neckline, sleeve length, fit and style, stitch patterns, & so much more \* Over 70,000 possible combinations by Neil Hanson

4.2 out of 5

Language : English

File size : 32134 KB


Text-to-Speech : Enabled

Screen Reader : Supported

Enhanced typesetting : Enabled


Print length : 208 pages





## Icky Island: An Unforgettable Adventure for Kids!

Introducing Icky Island: A Delightful One Act Play for Kids of All Ages In the realm of children's theater, the one act play format reigns supreme, captivating young...



# **Kentucky Sunrise: An Unforgettable Journey** into the Heart of Kentucky

By Fern Michaels A Literary Journey into the Soul of Kentucky Kentucky Sunrise is a...